



DUSTRY KRALJEVEC - CROATIA

DESIGN, PRODUCTION, SERVICE AND MAINTENANCE OF EQUIPMENT AND MACHINERY FOR



PRODUCT CATALOG 2022

KNOW-HOW • INNOVATION • EXPERIENCE • TECHNOLOGY





SATISFIED CUSTOMER IS OUR INTEREST

WE ARE YOUR PARTNER IN ENVIRONMENTAL PROTECTION

LET'S GO FURTHER TOGETHER!

The company Tehnix is the leading eco-industry in the world. The Tehnix's business goal is to develop and produce the best technology for achieving sustainable development and circular economy. We have developed and produced more than 300 devices and equipment for environmental protection, for which we have received hundreds of world awards and medals. We have developed the best MO-BO-TO waste recycling technology. By applying our technology, municipal waste becomes an economic resource. Through industrial recycling of mixed communal waste we get 8 types of raw materials, produce eco compost and RDF fuel. Together with you we want to develop industrial recycling of municipal waste in your city, municipality or county. This will contribute to stopping climate changes of the planet Earth. The MO-BO-TO is the technology of the future for achieving circular economy and sustainable development.





EY Entrepreneur of the year



TEHNIX TECHNOLOGIES ACHIEVE CIRCULAR ECONOMY



Innovation awards

President of company honored with Order of Croatian Danica with figure of Nikola Tesla



AWARDING OF OSCAR FOR NOMINATION AT THE WORLD COMPETITION "EY ENTREPRENEUR OF THE YEAR" MONACO - MONTE CARLO 2016

100 AWARDS FOR ACHIEVEMENTS IN ECO TECHNOLOGIES DEVELOPMENT

BUSINESS - PRODUCTION CAPACITIES OF THE COMPANY TEHNIX - GLOBAL BRAND IN ECO INDUSTRY TECHNOLOGY



Panoramic view of factory in Donji Kraljevec



Headquarter and technological-innovative center of the company TEHNIX





Technical management - products design and development





Management - fast and professional communication with market



OUR INTEREST IS QUALITY PRODUCT AND SATISFIED CUSTOMER



TECHNOLOGICAL AND ECONOMICAL ADVANTAGES OF MO-BO-TO

- 1. Economical collection of communal waste with existing equipment and vehicles.
- 2. Together we will determine the optimum capacity of the plant for recycling and composting.
- 3. Tehnix provides conceptual design of complete hall for municipal waste treatment.
- 4. Complete description of the equipment technology and facilities for recycling and composting.
- 5. We cooperate by preparing tender documentation according to international standards.
- 6. We offer a complete technical cooperation in developing the main project and project location
- 7. We define the equipment specification and plant capacities and evaluation of investments.
- 8. After the contract, we manufacture, supply, install and put into function facility for treatment.
- 9. We take responsibility for continuous functionality of the project and plant for recycling.
- 10. We provide spare parts, efficient service, training of service man and customer.
- 11. For delivered equipment we give manuals for management and appropriate certifications.
- 12. The whole project is built by "turnkey" system, till obtaining of occupancy permit.

MO-BO-TO TECHNOLOGY OF CLOSED WASTE MANAGEMENT SYSTEM

TECHNOLOGY FOR CIRCULAR ECONOMY

MUNICIPAL WASTE IS A GREAT ECONOMICAL RESOURCE

DEVELOPMENT OF A NEW MO-BO-TO TECHNOLOGY AND ITS IMPLEMENTATION CAN SIGNIFICANTLY CONTRIBUTE TO SUSTAINABILITY OF THE PLANET EARTH AND STOPPING CLIMATE CHANGES



INNOVATIVE WASTE RECYCLING TECHNOLOGY MO-BO-TO

REPRESENTS AN INTEGRATED NETWORK OF PLANTS FOR RECYCLING
OF COLLECTED MUNICIPAL WASTE FROM HOUSEHOLDS
AND OTHER RESOURCES

TECHNOLOGY TEHNIX PATENT PROTECTED No. PK20110260

MO = MECHANICAL TREATMENT
BO = BIOLOGICAL TREATMENT

TO = THERMAL TREATMENT

- 1. DISPOSAL
- 2. COLLECTING
- 3. RECYCLING
- 4. USE

Modern standard MO-BO-TO technology for complete recycling of pre-sorted and/or mixed collected municipal waste developed in Tehnix which generates quality raws, organic fertilizer and pure energy.

- 1. Clean baled raw materials from municipal waste recycling 8 types
- 2. Packaged quality organic fertilizer from biodegradable waste
- 3. Baled, shredded RDF fuel from the rest of municipal waste
- 4. Solar power plant on 4 roof surfaces with a capacity of 500 KW to 1 MW

STANDARD MO-BO-TO FACTORIES FOR WASTE TREATMENT ARE PAYABLE WITHIN 5 YEARS

MO-BO-TO MECHANICAL BIOLOGICAL AND THERMAL TREATMENT OF MIXED MUNICIPAL WASTE



COMPANY TEHNIX IS YOUR SAFE PARTNER FOR YOUR SUCCESS



МО-ВО-ТО

is an integrated network of plants for recycling of pre-sorted and/or mixed municipal waste City of Ogulin



FACILITIES FOR MUNICIPAL WASTE TREATMENT RECYCLING OF WASTE AND BALING OF RAW MATERIALS AND RDF FUEL WITHOUT DISPOSAL ON LANDFILLS



ECO SORTING PLANT MIHACEVA DRAGA CITY OF RIJEKA



PRESENTATION OF MUNICIPAL WASTE RECYCLING TECHNOLOGY



CONSULTING
DESIGN
PRODUCTION
SERVICE
MAINTENANCE

TEHNIX EQUIPMENT FOR WASTE RECYCLING

FILTER STATION - BAG OPENER - METAL EXTRACTION - DOSING WITH CRANE



Air filter station - type 1 (2250 x 1650 x 2500), type 2 (4400 x 1650 x 2500)



Automatic separation of metal from waste



VREČE DTVANA

Bags opener type TEHNIX - capacity from 5-20 t/h, possibility of bags opening 5-50 kg



TEKRAN TEHNIX - for dosing of mixed communal waste

FACILITY FOR RECEPTION, DOSING AND OPENING OF BAGS WITH WASTE



RECEPTION-DOSING CHAMBER 15 m³, DOSING CHAIN-RUBBER CONVEYOR, BAG OPENER TEHNIX

The company Tehnix developed a technological system for reception, preparation and dosing of waste on sorting line for pre-sorted and mixed dry municipal waste.

We produce various dosing capacities, reception capacity is 15 m³ or two municipal vehicles of 16 m³.

SORTING FACILITY FOR RECYCLING AND BALING OF RAWS COLLECTED FROM PRIMARY SELECTION

Plant for sorting of separately collected waste is building for waste management intended for sorting, mechanical treatment and storage of separately collected municipal waste.



ECO SORTING FACILITY TYPE TEHNIX CAPACITY UP TO 3 t/h
BALING OF RAWS IN BALES WIRE-STICHED WITH APB-60
WITH 10 OR 12 WORKING PLACES



TECHNOLOGICAL LINE FOR MUNICIPAL WASTE RECYCLING





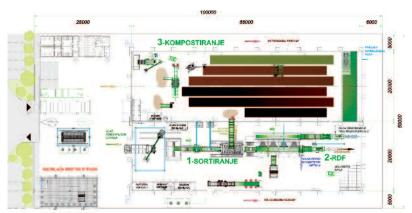
PLANT FOR SORTING OF SEPARATELY COLLECTED WASTE IN PRELOG

According to the Waste Management Plan of the Republic of Croatia 2017th to 2022nd, sorting plant for sorted and baled raw materials from separately collected waste have to be dimensioned for reception, sorting, baling and storage of baled raw materials for the market. Spaces for sorting must be ventilated due to the concentration of gas.

CONSALTING – PREPARATION OF PRELIMINARY AND MAIN DESIGNS OF SORTING FACILITIES TYPE TEHNIX

ECO SORTING PLANTS FOR PRE-SORTED AND MIXED MUNICIPAL WASTE TYPE TEHNIX

ASSEMBLY OF FACILITIES AND DEVICES FOR COLLECTION AND TREATMENT OF MUNICIPAL WASTE WASTE TREATMENT IS A PROCEDURE OF RECOVERY OR SANATION, AND PROCESSES OF PREPARATION BEFORE RECOVERY OR SANATION



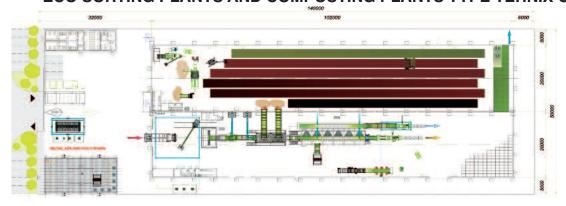


ECO SORTING PLANTS AND COMPOSTING PLANTS TYPE TEHNIX CAPACITY 5 t/h





ECO SORTING PLANTS AND COMPOSTING PLANTS TYPE TEHNIX CAPACITY 10 t/h





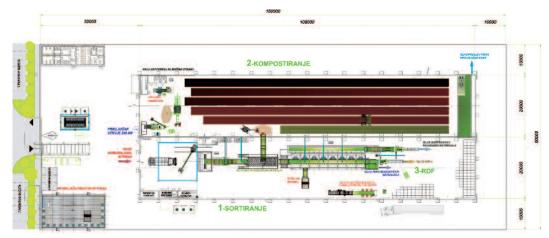




CONSALTING – PREPARATION OF PRELIMINARY AND MAIN DESIGNS FOR ECO SORTING PLANTS TYPE TEHNIX ECO SORTING PLANTS ARE BUILD COMPLETELY ACCORDING TO THE "TURNKEY" SYSTEM WITHIN 6 MONTHS

FACILITIES FOR MUNICIPAL WASTE MANAGEMENT

ASSEMBLY OF FUNCTIONALLY AND / OR TECHNOLOGICALLY CONNECTED **BUILDINGS AND DEVICES FOR TREATMENT OF PRE-SORTED AND MIXED MUNICIPAL WASTE**





















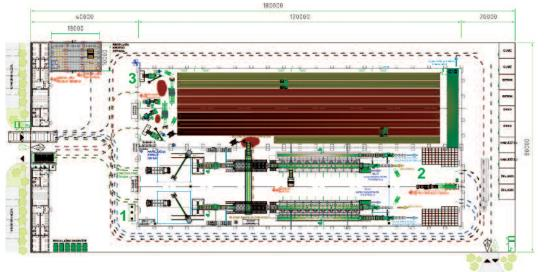




FACILITIES FOR MUNICIPAL WASTE MANAGEMENT TYPE TEHNIX CAPACITY FROM 15 TO 20 t/h



FACILITIES FOR MUNICIPAL WASTE MANAGEMENT TYPE TEHNIX CAPACITY FROM 20 TO 40 t/h











CONSALTING – PREPARATION OF PRELIMINARY AND MAIN DESIGNS FOR WASTE MANAGEMENT FACILITIES

COMPLETED BIOREACTOR COMPOSTING PLANT



COMPOSTING PLANT HEREŠIN – KOMUNALAC d.o.o. KOPRIVNICA HIGH QUALITY ECO COMPOST – PRODUCT OF TEHNIX TECHNOLOGY ORGANIC FERTILIZER ENRICHED WITH PHOSPHORUS, POTASSIUM AND NITRATE

UNIVERSAL SHREDDERS FOR RECYCLING AND TECHNOLOGICAL SYSTEMS FOR SOLID WASTE RECYCLING



MODERN TECHNOLOGY FOR BIOMASS PREPARATION AND PRODUCTION OF ECO COMPOST UNDER CONTROLLED CONDITIONS

PREPARATION OF ORGANIC, GREEN AND AGRICULTURAL WASTE FOR THE BIOREACTOR COMPOSTING PROCESS

SUSTAINABLE DEVELOPMENT BY EXPLOITING WASTE AND PRODUCING COMPOST







	TIP	Dimensions (LxWxH) [mm]	Hatch dimensions (LxWxH) [mm]	Drum dimensions Ø x L [mm]	Insertion height [mm]	Conveyor dimensions [mm]	Belt dimensions [mm]	Magnetic separator	Installed power [kW/ks]
2000/45	Mobile - wheels	6870 x 2000 x 2090	2610x2000x1100	800x1100	2060	(2500+2500) x 1100	800	-	45/60
2000/82	Mobile - wheels	6870 x 2000 x 2090	2610x2000x1100	800x1100	2060	(2500+2500) x 1100	800	-	82/110
2500/130	Samohodni - gusjenice	11000x2480x2400	3030x2480x1220	1120×2500	2400	(3100+4300)x1300	1000	YES	130/174
3000/205	Self-propelled - track shoe	11000x2480x2400	3030x2480x1220	1120x3000	2400	(3100+4300)x1300	1000	YES	207/275

- 1. INDUSTRIAL COMPOSTING OF ORGANIC WASTE UNDER CONTROLLED CONDITIONS WITH TECHNOLOGY TEHNIX
- 2. BIOLOGICAL TREATMENT ENABLES FAST PRODUCTION OF QUALITY ORGANIC FERTILIZER FOR AGRICULTURE
- 3. COMPANY TEHNIX HAS DEVELOPED A NEW TECHNOLOGY FOR FAST PROCESS OF ECO COMPOST PRODUCTION
- MODERN DEVICES & EQUIPMENT, WHICH ARE DEVELOPED IN TEHNIX, PROVIDE COMPOSTING FROM 6 - 8 WEEKS
- MBT-Te IS A NEW TECHNOLOGY FOR INDUSTRIAL RECYCLING OF MIXED MUNICIPAL WASTE AND COMPOST
- 6. INDUSTRIAL COMPOSTING IS A GREAT IMPROVEMENT FOR A DEVELO-PMENT OF A CIRCULAR ECONOMY & SUSTAINABLE DEVELOPMENT
- 7. ORGANIC WASTE PROCESSED UNDER CONTROLLED BIO-AEROBIC CONDITIONS IS HIGH QUALITY FERTILIZER
- WE MUST NOT DISPOSE ORGANIC WASTE AT LANDFILLS DUE POLLUTION OF WATER, AIR & CREATING EMISSIONS
- 9. QUALITY COMPOST WHICH IS PRODUCED IN INDUSTRIAL PLANTS IS ECONOMICAL AND ENERGY RESOURCE
- 10. LOW COSTS OF COMPOSTING, SPEED & QUALITY OF COMPOST PROVIDE SUSTAINABLE DEVELOPMENT OF THE PLANET

WE DESIGN, MANUFACTURE, INSTALL FACTORIES FOR PRODUCTION OF ECO COMPOST THE COMPANY TEHNIX IS YOUR PARTNER FOR INDUSTRIAL COMPOSTING

BIOREACTOR COMPOSTING AND PRODUCTION OF ECO COMPOST UNDER CONTROLLED CONDITIONS

TEHNIX TECHNOLOGY ENABLES 6-8 WEEK COMPOSTING



WE PROVIDE PROFESSIONAL ADVICE AND PROJECTS FOR **COMPOSTING PLANTS**

TEHNIX - the process of composting in piles around the world functions reliably in all climatic zones. The ideal dimensions of the pile or furrow is width 2,5 m and height 1,4 m. By reuse of organic waste are kept landfill resources and significantly reduced greenhouse gas emissions in relation to the landfill or incineration. The use of organic fertilizer increases the humus content in the soil and permanently improves its fertility.



QUALITY RAW MATERIALS FROM INDUSTRIAL WASTE RECYCLING PRODUCED IN ECO PLANTS TEHNIX

8 TYPES OF **RAW MATERIALS FOR REUSE**













RDF FUEL ENERGY IN SHREDDED **BALES FROM WASTE**



COMBUSTIBLE WASTE RESIDUAL

- PLASTICCARDBOARD
- PAPER
- TETRAPAK WOOD
- RUBBER
- I FATHER
- **TEXSTILLE** PLASTIC CANDELS
- OTHER COMBUSTIBLE WASTE

MINI COMPOSTING PLANT FOR TRAINING OF OPERATORS FOR PRODUCTION OF ECO COMPOST



CENTER FOR TRAINING OF COMPOST PRODUCERS
TEHNIX ACADEMY OF TECHNICAL SCIENCES OF CROATIA

MACHINES AND EQUIPMENT FOR BIOREACTOR COMPOSTING 6-8 weeks

- 1. ROTO SHREDDER UNIVERSAL SELF-PROPELLED WITH DOSING CRANE TEHNIX 2500/210 kW
- 2. BIO BRAZDER SELF-PROPELLED WATER DISPENSER / BACTERIA / OXYGEN TEHNIX 3500 / 165kW
- 3. COMPOST ROTOSIEVE UIVERSAL, MOVABLE, HYDRAULIC 25/25 12/25 TEHNIX 4000 / 75kW
- 4. UNIVERSAL FILLER FOR DOSING AND PACKAGING OF FINISHED COMPOST IN PVC BAGS UP TO 50 LITERS
- 5. MANIPULATIVE WORKING MACHINE WITH SPECIAL CUTTING AND QUICK-CHANGING EQUIPMENT

TECHNOLOGICAL EQUIPMENT FOR PRODUCTION OF I. CLASS ECO COMPOST

- 1. PREFABRICATED HALL TEHNIX SPECIAL STRUCTURAL CONSTRUCTIONS DESIGN AND CONSTRUCTION
- 2. HYDRAULIC EQUIPMENT FOR RECEPTION, PREPARATION AND DOSING OF RAINWATER
- 3. CONTROL AND MEASURING EQUIPMENT WITH PROBES AND MEASURING DEVICES AND INSTRUMENTS
- 4. IT EQUIPMENT FOR PROFESSIONAL TECHNOLOGICAL SUPERVISION OF THE PRODUCTION PROCESS
- 5. MANAGEMENT LABORATORY MODULAR UNIT FOR ACCOMMODATION AND STAY OF MANAGERS

2000 tones/year of BIOMASS produces 1000 tones/year of ECO COMPOST

DISPOSAL OF BIO MASS ON LANDFILL 300'000,00 €/year AND COSTS OF LANDFILL CONSTRUCTION 100'000,00 € INCOME OF ECO COMPOST 300,00 €/tone - COSTS OF FOSSIL FUELS 500,00 €/t

PLANT FOR AUTOMATIC AND ECOLOGICAL WASHING OF MUNICIPAL VEHICLES UNDERCARRIAGES







Туре	CAPACITY [vehicles/h]	PUMP FLOW [L/min]	INSTALLED POWER [kW]	Nr. NOZZLES	FACILITY DIMENSIONS [mm]	FOUNDATIONS DIMENSIONS [mm]	SEPARATOR [L]
APV 4/20 m ³	up to 20	max 1800	5,5	114	5000 x 3600 x 2150	6000 x 4000 x 200	20000
APV 6/30 m ³	up to 30	max 3750	7,5	174	7000 x 3600 x 2150	8000 x 4000 x 200	30000

COMMUNAL WASTE RELOADING STATIONS TEHNIX

ECONOMICAL WAY OF RELOADING, TRANSPORT AND UNLOADING OF COMMUNAL WASTE







Automatic reloading station type Tehnix - from garbage truck to 32 m³ press-containers



Automatic container modification system



Automatic lubrication system



Automatic reloading station Bačka Topola



Automatic reloading station Struga, Makedonija



Automatic reloading station Pirovac



Automatic reloading station Irbid, Jordan



Automatic reloading station Kanjiža

WE GIVE YOU THE BEST ADVICES FOR ECONOMICAL AND ECOLOGICAL WASTE MANAGEMENT

VEHICLES EKOMUNAL TEHNIX







15 reasons why to buy municipal vehicle EKOMUNAL

- High quality of vehicle and its upgrade EKOMUNAL5/7,5/10/12/14/16/18/20/22m3
- Good price, favorable conditions of purchase, enduring quality of complete product
- Available spare parts and service of vehicle and its upgrade, guarantee for 12, 24 and 36 months
- Small fuel consumption, 30 % savings with 20 % higher volume of waste reception
- EURO 6 engine saves fuel with minimal release of CO₂ emissions
- Upgrade is a durable, consistent, compact type of construction
- All parts are quickly replaceable and are of high quality with guaranteed durability
- Built-in pressure sensitive system for maximum

- compaction of waste in receiving chamber
- Waste compaction and discharge by means of three-stage telescopic cylinder
- Video surveillance behind vehicle, control and lighting of loading area, safety for attendant
- Automatic limitation of working speed and maximum speed of vehicle
- Quiet operation of vehicle and its upgrade in working conditions
- Training for EKOMUNAL drivers and attendants in Tehnix Company
- Identification of drivers as well as containers of users
- With delivery of EKOMUNAL vehicle, we provide the complete Attest Documentation and Manuals for operation and maintenance

TEHNIX **EKOMUNAL** SPECIAL SPECIAL MUNICIPAL VEHICLE



MUNICIPAL WASTE COLLECTING

FROM BINS 80 - 120 - 240 - 1100 L AND AND CONTAINERS 1100 L AND 5 - 7 m³

THE MOST IMPORTANT 10 REASONS WHY TO BUY SPECIAL VEHICLE EKOMUNAL TEHNIX

- 1. HIGH QUALITY OF UPGRADE AND VEHICLE FOR WASTE COLLECTING
- 2. OPTIMAL PRICE AND FAVORABLE CONDITIONS FOR UPGRADE AND VEHICLE PURCHASE
- 3. SMALL FUEL CONSUMPTION ENGINE EURO 6; MINIMAL EMISSIONS CO2
- 4. HIGH WASTE COMPACTION IN VOLUME FOR ACCEPTANCE MINIMAL 1:6
- 5. VEHICLE UPGRADE IS SIMPLE, PERMANENT FUNCTIONAL CONSTRUCTION UNIT
- 6. WEARTING POSITIONS ARE MADE FROM HARDOX SPECIAL STEEL
- 7. INSURED SPARE PARTS AND FAST EKOMUNAL UPGRADE SERVICE
- 8. EMBEDDED COMPLETE SAFETY SIGNAL AND TECHNOLOGICAL EQUIPMENT
- 9. AT THE REQUEST OF BUYER WE BUILT IN VOLUME USER IDENTIFICATION SYSTEM
- 10. WITH VEHICLE AND UPGRADE DELIVERY, WE GIVE COMPLETE DOCUMENTATION







Tehnix[°]

WE DEVELOP SMALLER MUNICIPAL VEHICLES CAPACITY 10 m³

TEHNIX **EKOMUNAL** SPECIAL SPECIAL MUNICIPAL VEHICLE



MUNICIPAL WASTE COLLECTION FROM BINS 80 – 120 – 140 L AND CONTAINERS 1100 L

ekomunal Type	EKOMUNAL 10	EKOMUNAL 12	EKOMUNAL 14	EKOMUNAL 16	EKOMUNAL 18	EKOMUNAL 20	EKOMUNAL 22
PRESING CHAMBER [m³]	10	12	14	16	18	20	22
INPUT CHAMBER [m³]	1	1	2	2	2	2	2
LENGHT [mm]	ap to 7000	ap to 7500	ap to 8500	ap to 8700	ap to 9500	ap to 9900	ap to 10 300
WIDTH [mm]	ap to 2300	ap to 2300	ap to 2500				
HEIGHT [mm]	ap to 2000	ap to 2000	ap to 3400				
GROSS VEHICLE WEIGHT [kg]	13 000	13 000	18 000	18 000	26 000	26 000	26 000
ENGINE POWER [kW]	ap to 190	ap to 190	ap to 200	ap to 200	ap to 300	ap to 300	ap to 300
NUMBER OF AXLES	2 (4 x 2)	3 (6 x 2)	3 (6 x 2)	3 (6 x 2)			



Tehnix skip loader for buckets and containers 80 to 1100 liters



Tehnix skip loader for containers 5 and 7 m³



Automatic discharge of receiving chamber inside and outside the cabin

EKOMUNAL 5 - 7,5 m³

SPECIAL MUNICIPAL VEHICLE FOR NARROW SPACES







EKOMUNAL 7,5 m³ DUNDOVO d.o.o., RAB

EKOMUNAL 7,5 m3 EKO-MURVICA d.o.o.

UPGRADE TYPE	RECEIVING CHAMBER [m³]	LENGHT [mm]	WIDTH [mm]	HEIGHT [mm]	Maximum Permissible Load [kg]	POWER [kW]	NUMBER OF AXELS
EKOMUNAL 5	5	ap to 4800	ap to 1800	ap to 2800	ap to 3500	120	2
EKOMUNAL 7,5	7,5	ap to 5700	ap to 2000	ap to 2950	ap to 7500	120	2

NOTE: Technical characteristics of vehicles can be adjusted to user needs Technical data in the table are for information only and are subject to change







Collected municipal waste is reloaded from a smaller vehicle into a larger one

EFEKT EKOMUNAL 5 - 7,5 m³

SPECIAL MUNICIPAL VEHICLE FOR NARROW SPACES





POSSIBILITY OF RELOADING FROM SMALL TO LARGE VEHICLES USING HYDRAULIC EXTENSIONS FOR COMPLETE PRECISION AND ADDITIONAL CLEANLINESS



PRESS-CONTAINERS TEHNIX HYDRAULIC AND WORM



Machines for waste pressing 5, 7,5 i 10 m³

The right solution for your company, your town or village, hospitals, fuel station, markets, hotels, camping sites, marinas, construction sites, Croatian islands, banks, for all types of industry and shopping malls.



Standard press-container dimension

Type of device	Volume	Press-container dimensions	Installed power	Pressing force
PKH-5 / PKP-5	5 m³	3780 x 1900 x 1665	4 kW / 5,5kW	up to 320 kN
PKH-7,5 / PKP-7,5	7,5 m ³	4370 x 2115 x 2055	4 kW / 5,5 kW	up to 320 kN
PKH-10 / PKP-10	10 m³	4770 x 2115 x 2055	4 kW / 5,5 kW	up to 320 kN

AUTOMATIC REGULATION OF THE NUMBER OF THRUST PLATE STROKES

PRESS-CONTAINERS WITH CAPACITY OF 32, 20 and 16 m³

MODELS: 1. Standard, 2. With front wheels and double lifting hook, 3. With a lifting unit, 4. Two-parts rolo 32 m³



ADVANTAGES AND SAVINGS OF PRESS-CONTAINERS USAGE:

Economic advantages

- → decrease of transportation costs for up to 10 times
- → amortization up to 12 months
- → good purchase conditions and long-lasting product life

Ecological and fire-fighting protection

- > controlled waste collection and transport to disposal site
- smell protection
- → eliminated possibility of rinsing and water contamination

Health protection

- impossible transmission of contagious diseases
- → impossible access for rodents
- → impossible spreading by wind or people

Technical advantages

- → high quality, long-term use
- → simple handling and manipulation
- → controlled loading and easy discharge
- dimensions according to DIN standard



20 m3 press-container



TEHNIX press-containers have high quality, durability and attests according to TÜV EU norms



Two-parts rolo press-container 32 m³ to 10 tons



Special desing of two-part press-container with lifter



Loading of press-container

Standard press-container dimension

Type of device	Volume	Presscontainer dimensions	Installed power	Pressing force
PKH-14 / PKP-14	14 m³	5950 x 2035 x 2235	5,5 kW / 7,5 kW	up to 320 kN
PKH-16 / PKP-16	16 m³	5930 x 2530 x 2525	5,5 kW / 7,5 kW	up to 320 kN
PKH-20 / PKP-20	20 m³	6680 x 2530 x 2525	5,5 kW / 7,5 kW	up to 320 kN
DPKH-32 / DPKP-32	32 m³	6430 x 2360 x 2680	5,5 kW / 7,5 kW	up to 350 kN

ROLO CONTAINERS - Tehnix MODERN AND SAFE WAY FOR MATERIALS TRANSPORT

Scattered material, material in pieces and liquid bulk with the volume from 14 m³ to 32 m³, according to DIN 30722 standard.





Rolo container type Strabag





Door type, tarpaulin protection and color on a request



Rolo container in INOX version



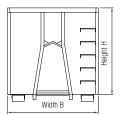
Rolo container with rotating cover



Fast cargo discharge and loading, practical exchange - full for empty

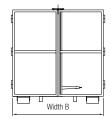


Rolo container with crane opening



Rolo containers have the closing system according to Euro standard

Length L



With or without a bar

Interior dimensions of Tehnix rolo container

Type TEHNIX	Length L [m]	Width B [m]	Height H [m]	Volume [m³]	Weight [kg]
1000-14	6.00	2.45	1.00	14	1850
1000-18	6.00	2.45	1.25	18	2000
1500-21	6.00	2.45	1.50	21	2100
1500-23	6.00	2.45	1.65	23	2250
2000-28	6.00	2.45	2.00	28	2450
2000-30	6.00	2.45	2.15	30	2600
2000-32	6.00	2.45	2.30	32	2650

In developed European countries 70% of scattered cargo is transported by rolo containers. Their application is especially frequent in civil engineering, for scattered cargo transport. They are used as reception storage locations in recycling yards. They reduce the costs of goods transport. One cargo truck can serve 10 or even more containers. Rolo containers are also suitable for renting. They are safe and practical in transport! They are cheap in exploitation. Have long service life.

ROLO CONTAINERS for light cargo - sheet metal for sides is 3 mm thick, floor 4 mm

ROLO CONTAINERS for heavy cargo - sheet metal for sides is 4 mm thick, floor 5 mm

UPON A CLIENT'S REQUEST, WE PRODUCE SPECIAL VERSIONS

VERTICAL BALING PRESSES

RECYCLING: cardboard, paper, PET packaging, plastic, wooden crates, aluminum and steel packaging, barrels, tin cans, plastic cans, used refrigerators, used stoves, used IT equipment and other

Bonding with PVC band





Baling press VPB - 20

DOUBLE-CHAMBER BALING PRESS - COMPACTOR





APPLICATION: In recycling facilities, recycling yards, markets, shopping malls, shops, industrial facilities, ports, hospitals, schools, nursing homes, hotels, restaurants, campsites...

Press type	Power [V/kw]	Pressure [t]	Bale weight [kg]	Bale dimensions [LxWxH, mm]	Outer dimensions [LxWxH, mm]
VPB - 10	220 V / 2,2 kW	10 t	up to 100 kg	600 x 510 x 550	950 x 800 x 2440
VPB - 15	380 V / 3,0 kW	15 t	up to 200 kg	700 x 710 x 650	1100 x 1050 x 2870
VPB - 20	380 V / 4,0 kW	20 t	up to 250 kg	1000 x 710 x 650	1100 x 1250 x 2870
DVPB - 10	220 V / 2,2 kW	10 t	up to 100 kg	600 x 510 x 550	1600 x 880 x 2300
DVPB - 15	380 V / 3,0 kW	15 t	up to 200 kg	700 x 710 x 650	1820 x 1150 x 2500

WE DESIGN, MANUFACTURE AND ASSEMBLE BALING PRESSES

SEMI-AUTOMATIC HORIZONTAL BALING PRESSES

RECYCLING: cardboard, paper, PET packaging, plastic, wooden crates, aluminum and steel packing material, barrels, tin cans, plastic cans, used refrigerators, used stoves, used IT equipment and other

Bonding with Ø 3 mm wire



Horizontal baling presses HPB-25 and HPB-35 type Tehnix

Press type	Power [V/kw]	Pressure [tons]	Bale weight [kg]	Bale dimensions [LxWxH, mm]	Outer dimensions [LxWxH, mm]
HPB - 25	380 V / 11 kW	25 t	up to 250 kg	1100 x 800 x 800	5230 x 1210 x 2315
HPB - 35	380 V / 11 kW	35 t	up to 350 kg	1100 x 800 x 800	5230 x 1210 x 2315

AUTOMATIC ROBOTIC BALING PRESSES TEHNIX



ACCORDING TO REQUEST WE PRODUCE CONVEYORS OF STANDARD AND SPECIAL VERSION

AUTOMATIC BALING PRESSTEHNIX APB-T 40, APB-T 60, APB-T 100 tons

Baliranje papira, kartona, PET i MET ambalaže te komunalnog otpada

LESS ENERGY - HIGH EFFICIENCY - PERMANENT FUNCTION



Press runs automatically with supervision of servant. / Pressing of one bale takes from 5 to 10 minutes. / Energy consumption is less than 5 kW per tonne of baled waste. / Prefabricated elements of pressing chamber and floor enables simple replacement. / Input hatch is adjusted to the dosing conveyor. / Pissibility of installation of automatic PET perforator. / Touch - screen for facilitated management. / Recording of all working press parameters. / Possibility of installation of weighing system for facilitated monitoring of profit. / Warranty of press with conveyor is 12 months. / Assured service and spare parts. / Good conditions of supply and long life.

PRESS TYPE	APB-T 40	APB-T 60	APB-T 100
PRESSURE	400 kN	600 kN	1000 kN
BALLING MATERIAL	PET, MET, foil, papercardboard, aluminum, RDF	PET, MET, foil, papercardboard, aluminum, RDF	PET, MET, foil, papercardboard, aluminum, RDF
POWER	11 kW /380 V	22 kW /380 V	37 + 4 kW /380 V
CAPACITY	up to 3 t/h	up to 6 t/h	up to10 t/h
PRESSURE IN HYDRAULIC SYSTEM	up to 200 bar	up to 200 bar	up to 200 bar
BALE WEIGHT	up to 300 kg	up to 650 kg	up to 1000 kg
CYCLE TIME	30 sec (2 cycles per minute)	30 sec (2 cycles per minute)	30 sec (2 cycles per minute)
NUMBER OF WIRES FOR BINDING WIRE TICKNESS	2 3,2 mm	4 3,2 mm	6 3,2 mm
BINDING MODE	automatic	automatic	automatic
BALE DIMENSIONS LxWxH	1200 - 2400 x 800 x 600 mm adjustable bale lenght	1200 - 2400 x 900 x 800 mm adjustable bale lenght	1200 - 2400 x 1000 x 1200 mm adjustable bale lenght
PRESS DIMENSIONS LxWxH	7200 x 1900 (4000) x 2850 mm	7200 x 2000 (4100) x 3900 mm	7950 x 2100 (4400) x 4350mm
PRESS WEIGHT	8 t (depending on the equipment)	10,5 t (depending on the equipment)	15 t (depending on the equipment)
CARRYING LAYERS	steel Hardox HD 400	steel Hardox HD 400	steel Hardox HD 400
CHARGING	ribbed conveyor belt	ribbed conveyor belt	ribbed conveyor belt
CONVEYOR DIMENSIONS	6000 x 1200 / 100 mm - above-ground 8000 x 1200 / 100 mm - underground	6000 x 1200 / 100 mm - above-ground 8000 x 1200 / 100 mm - underground	6000 x 1200 / 100 mm - above-ground 8000 x 1200 / 100 mm - underground
RECEIVING CHAMBER LXWXH	1200 x 800 x 1950 mm	1200 x 900 x 2800 mm	1400 x 1000 x 2800 mm
CONTROL SYSTEM	PLC Allen Bradley MicroLogix 1400	PLC Allen Bradley MicroLogix 1400	PLC Allen Bradley MicroLogix 1400

Plant for baling of cardboard waste

AUTOMATIC BALING PRESSES TEHNIX
WITH DOSING EQUIPMENT



TOGETHER WITH YOU WE WILL SELECT THE BEST SOLUTION FOR RECYCLING AND BALING OF RAW MATERIALS

PLANTS FOR SHREDDING AND BALING OF PAPER, CARDBOARD, PET PACKAGING AND AUTOMATIC PREPARATION OF RDF FUEL FROM WASTE





RECYCLING YARDS FOR COLLECTING OF SPECIAL MUNICIPAL WASTE FROM CITIZENS AND FACTORIES





MOBILE RECYCLING YARDS FOR RECEPTION OF SPECIAL WASTE FROM CITIZENS AND FACTORIES



FACILITY FOR RECYCLING OF DEPOSITED BALES OF MIXED MUNICIPAL WASTE FOR PREPARATION OD RDF FUEL



PRODUCTION OF THE FACILITY FOR THE COMPANY LAFARGE – CEMENT PLANT IN GREECE

DESIGN OF PLANTS FOR DOSING OF RDF FUEL IN CEMENT KILNS

SPECIAL VEHICLE WITH UPGRADE TYPE TEHNIX FOR TRANSPORT OF COMMUNAL CONTAINER



COMMUNAL CONTAINERS 5, 7 AND 10 m³

For collection of utility waste, paper, plastics, metals and other



Utility waste container 5 m³, open version



Utility waste container 5 m3, closed version



Paper container 5 m³, 7 m³ or 10 m³

Utility waste containers are produced according to DIN standards and are adopted for stacking up to three containers, what significantly reduces transport costs! They have rigid construction and long service life.

Basic dimension of utility waste containers

Type of container	Length L [m]	Width B [m]	Floor width P [m]	Height H [m]	Eye height [m]
5 m3	3.31	1.60	1.50	1.25	1.00
7 m3	3.47	1.60	1.50	1.50	1.00
10 m3	4.10	1.85	1.70	1.75	1.00

The basic construction of utility waste containers is made of 3 mm thick steel plates and it becomes rigid by the use of 4 and 5 mm thick steel plates. All rigid parts are welded along, which eliminates possibility of inner corrosion! Covers are suspended on springs and may be closed with stainless steel butterfly screw! Surface protection is made by ground and cover paint, while inner surfaces are protected by paint resistant to salt, acids and alkali!

UPON A REQUEST, WE PRODUCE SPECIAL VERSIONS

Flow SEPARATORS from 1.6 - 40 l/sec

For separation of oil and grease, sand, gravel and ashes from precipitation or processing oily water



Separators are produced according to EN 858-1 with integrated sedimentation trap and coalescent replaceable cartridge.

Quality of purified water at the separator exit is less than 5 milligrams per liter.

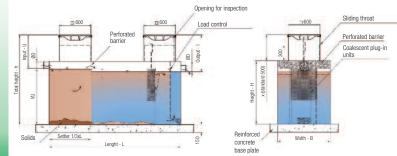
Installation: In the ground, in a pit excavated at the depth of h+20 cm, with projection dimensions LxB, onto prepared, leveled and pressed gravel, PP foil is placed with allowed deviation to 2 cm. After placing the separator, PVC tubes are connected to rubber input-output O-rings. It is necessary to fill in the separator with clean water up to the output level. Check the tightness of connections. Sliding separator neck with a cover should be adapted to necessary height and fill-up with dirt. Manholes and cover installed in the pavement should be reinforced, fill with concrete, cover with asphalt and level.

Maintenance: Conclude a contract with an authorized collector of waste oils and grease. When necessary, oils and grease should be discharged from the separator and disposed according to the Hazardous Waste Act.

For greater capacities, we design separators with By-pass system or with special constructions.

TEHNIX SEPARATORS ARE TYPE CERTIFIED FOR INSTALLATION IN CROATIA AND EUROPE





Load capacity: 50 kN, 150 kN, 250 kN, 400 kN



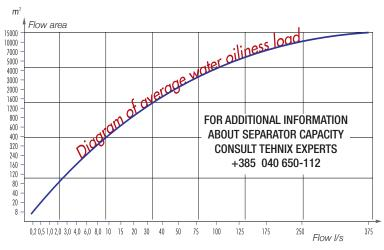
Coalescent cartridges

ATTEST - INSTALLATION - MAINTENANCE

Assembly slide throat for separators Height adjustable: h=250 mm Lid accepts load from the road

STANDARD DIMENSIONS OF SMALL SEPARATORS

Separator type Volume [l]	Length L [mm]	Width B [mm]	Height H [mm]	Total height h [mm]	Input U [mm]	Output I [mm]	VU [mm]	Pipes ØD [mm]	Flow Q [I/s]
800 I	1500	750	800	1300	620	675	680	Ø 110	1.6
1200 I	1500	850	1000	1500	620	675	880	Ø 110	2.2
2000 I	2000	1000	1100	1600	620	675	980	Ø 110	3.0
2500 I	2500	1000	1200	1700	635	700	1065	Ø 125	6.0
3500 I	2750	1100	1200	1950	920	1000	1030	Ø 160	10.0
5000 I	3000	1250	1300	2050	950	1050	1100	Ø 200	20.0
6000 I	3500	1300	1350	2100	1000	1125	1100	Ø 250	30.0
10000 I	4500	1500	1500	2250	1000	1125	1250	Ø 250	40.0



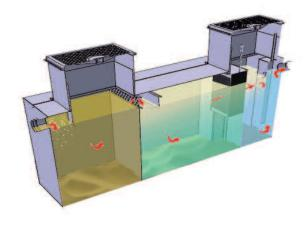


Diagram for determination of separator flow rate

WE GIVE SUPPORT FOR INSTALLATION AND MAINTENANCE



Flow SEPARATORS from 60 - 250 l/sec

For separation oils and grease, sludge, sand, gravel and ashes from precipitation and processed oily water

Separators are produced according to EN 858-1 with integrated sedimentation trap and coalescent replaceable cartridge.

Quality of purified water at the separator exit is less than 5 milligrams per liter.

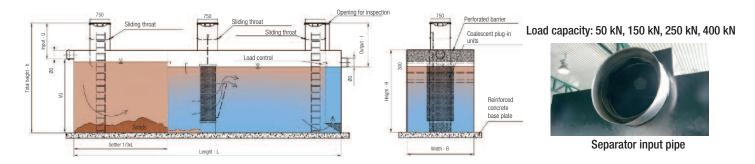
Installation: In the ground, in a pit excavated at the depth of h+20 cm, with projection dimensions LxB, onto prepared, leveled and pressed gravel, PP foil is placed with allowed deviation to 2 cm. After placing the separator, PVC tubes are connected to rubber input-output O-rings. It is necessary to fill in the separator with clean water up to the output level. Check the tightness of connections. Sliding separator neck with a cover should be adapted to necessary height and fill-up with dirt. Manholes and cover installed in the pavement should be reinforced, fill with concrete, cover with asphalt and level.

Maintenance: Conclude a contract with an authorized collector of waste oils and grease. When necessary, oils and grease should be discharged from the separator and disposed according to the Hazardous Waste Act.

For greater capacities, we design separators with By-pass system or with special constructions.

TEHNIX SEPARATORS ARE TYPE CERTIFIED FOR INSTALLATION IN CROATIA AND EUROPE

SUSTAINABLE DEVELOPMENT - PROTECTION OF WATER



STANDARD DIMENSIONS OF THE LARGE SIZE SEPARATORS

TEHNIX INSTALLATION PROJECT

Separator type Volume [l]	Length L [mm]	Width B [mm]	Height H [mm]	Total height h [mm]	Input U [mm]	Output I [mm]	VU [mm]	Pipes ØD [mm]	Flow Q [l/s]
15 000	6000	1500	1500	2500	1325	1485	1175	Ø 315	60
20 000	6000	2000	2000	3000	1325	1485	1675	Ø 315	80
25 000	6000	2250	2000	3000	1410	1610	1590	Ø 400	100
30 000	7000	2250	2000	3000	1510	1760	1490	Ø 500	125
35 000	8000	2250	2250	3250	1250	1500	2000	Ø 500	150
40 000	9000	2500	2500	3500	1300	1600	2200	Ø 600	200
50 000	10 000	2500	3000	4000	1300	1600	2700	Ø 600	250







An example of a separator installation

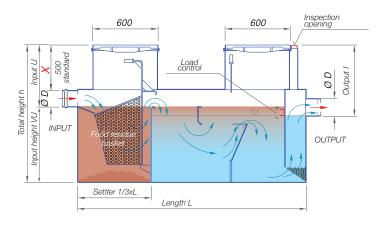
REMARK: Depth of the input pipe U is determined by the customer and modified depending on the value X. Then the depth of the leveled base h is also adjusted according to the corresponding value. Cast covers of TEHNIX type are installed as a standard for separator with the load capacity of 50, 150, 250 and 400 kN. **Construction:** The basic material is steel 0361, protected by a special coating; connecting pipes (input-output) are made from stainless steel. The complete system is tested and approved: No 32/2006-129. For other questions please contact the manufacturer of SEPARATORS.

THE BEST PRODUCT FOR PURIFICATION AND DRAINING OF PRECIPITATION WATER

GREASE-TRAPS - SPECIAL CONSTRUCTION

Flow from 1 to 10 l/s, attest number 32/2006-131 Intended for kitchens, hotels, restaurants







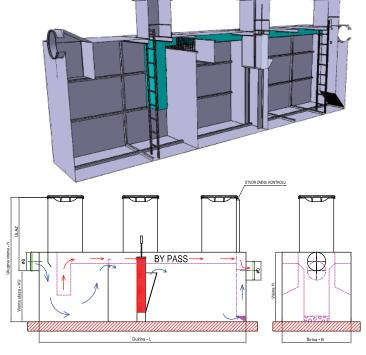
Installation of the grease-trap

Installation: In the ground, in a pit excavated at the depth of h+20 cm, with projection dimensions LxB, onto prepared, leveled and pressed gravel, PP foil is placed with allowed deviation to 2 cm. After placing the separator, PVC tubes are connected to rubber input-output O-rings. It is necessary to fill in the grease-trap with clean water up to the output level. Check the tightness of connections. Sliding grease-trap neck with a cover should be adapted to necessary height and fill-up with dirt. Manholes and cover installed in the pavement should be reinforced, fill with concrete, cover with asphalt and level.

Separator type Volume [l]	Length L [mm]	Width B [mm]	Height H [mm]	Total height h [mm]	Input U [mm]	Output I [mm]	VU [mm]	Pipes ØD [mm]	Flow Q [l/s]
800 I	1500	750	800	1300	620	675	680	Ø 110	1.5
1200 l	1500	850	1000	1500	620	675	880	Ø 110	2.2
2000 I	2000	1000	1100	1600	620	700	980	Ø 110	3.0
2500 l	2500	1000	1200	1700	670	750	1070	Ø 125	6.0
3500 l	2750	1100	1200	1950	920	990	1030	Ø 160	10.0
5000 I	3000	1250	1300	2050	950	1050	1100	Ø 200	20.0

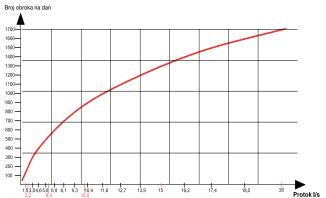
SEPARATORS WITH BY-PASS

Flow from 3+12 l/s to 250+1000 l/s



Schematic overview of the function





Graphic outline for determination of grease-trap size

DESING - PRODUCTION - INSTALLATION



SPECIAL SEPARATORS INTENDED FOR PROTECTED WATER AREAS

For separation oils and grease, sediment, sand, gravel and ashes from precipitation and processed oily water

DOUBLE WALLED SEPARATORS WITH A CONTROL SYSTEM AND LOAD ALARM

Separators are manufactured according to EN 858-1 with integrated sedimentation device, tank construction according to EN 12285.

Installation: In specially protected water areas according to the national and regional plans for water protection against accidental pollution prevention of springs, pumping sites and underground and surface water used for water-supply and irrigation.

Installation mode: In the ground, in a pit excavated at the depth of h+20 cm, with projection dimensions LxB, onto prepared, leveled and pressed gravel, PP foil is placed with allowed deviation to 2 cm. After placing the separator, PVC tubes are connected to rubber input-output O-rings. It is necessary to fill in the separator with clean water up to the output level. Check the tightness of connections. Sliding separator neck with a cover should be adapted to necessary height and fill-up with dirt. Manholes and cover installed in the pavement should be reinforced, fill with concrete, cover with asphalt and level.

Maintenance: Conclude a contract with an authorized collector of waste oils and grease. When necessary, oils and grease should be discharged from the separator and disposed according to the Hazardous Waste Act.

For greater capacities, we design separators with By-pass system or with special constructions.

TEHNIX SEPARATORS ARE TYPE CERTIFIED FOR INSTALLATION IN CROATIA AND EUROPE

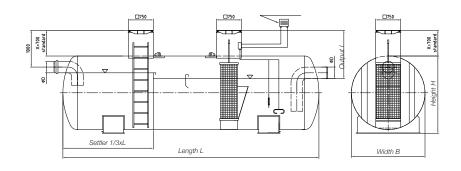


Equipment for the control and alarming in case of separator's overload





Installation of the special separator





Assembly of special separator type TEHNIX

STOPPERS type TEHNIX ONE-SPINDLE AND TWO-SPINDLE



On-site lifting of special separator with lifter



Overview of installed stoppers on-site

Material: St 37-2

The whole system is hot galvani-

zed

Application: They are installed at overflow dams and regulation drains.

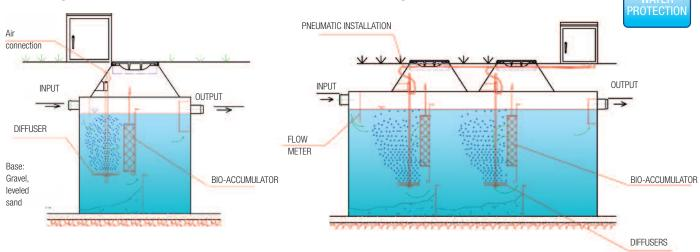
Drive: motor or manual

If necessary, a landing for easier access is constructed next to the stopper.

DESIGN OF THE SPECIAL DRAINAGE SYSTEMS - WE KNOW THE BEST

BIO CESSPIT Tehnix

The right solution for lower number of residents, for your house or apartments



INSTALLATION METHOD: dig a pit, fill up the bottom with gravel, press it manually or with a machine, level and install BIO CESSPIT.

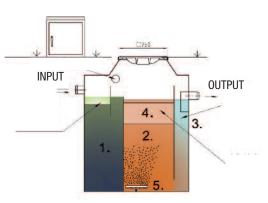
After installation, connect pipes and fill BIO CESSPIT with water.



eurovix

BIOTECHNOLOGIES FOR LIFE

ENVIRONMENTAL PROTECTION SERIES







BIO CESSPITS TEHNIX - We install cast iron covers with the load capacity of 50, 150, 250 and 400 kN

Standard bio cesspit dimensions

Device type	No. of persons per day	Daily flow [lit/day]	Organic load [g BPK5/day]	Cesspit dimensions [L x W x H]	Connecting pipes [mm]
BJT-5	up to 5	500	300	1500 x 1500 x 2000	Ø 110
BJT-10	5 - 10	1000	600	3000 x 1500 x 2000	Ø 125
BJT-20	10 - 20	2000	1200	3000 x 2000 x 2500	Ø 160
BJT-30	20 - 30	3000	1800	4000 x 2000 x 2500	Ø 160
BJT-50	30 - 50	5000	2500	6000 x 2500 x 3000	Ø 200

Upon the client's request, bio cesspit can be completely made of stainless steel! Attest - BJT 5 (2977/2006), BJT 10 (2978/2006), BJT 20 (2979/2006), BJT 30 (2980/2006), BJT 50 (2981/2006)

WE KNOW HOW TO SOLVE YOUR WASTE WATER TREATMENT PROBLEM



BIOROTORS TEHNIX

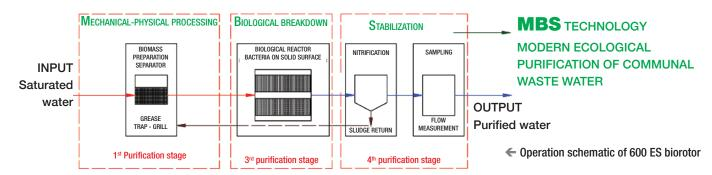
Modern, compact and portable devices for biological aerobic waste water treatment



DESCRIPTION OF TECHNOLOGICAL PROCESSES OF AEROBIC BIOLOGICAL WASTE WATER TREATMENT

- 1. Intake chamber with a grill for loading of solid mater, rags, wood and other
- 2. Sand trap for collection of sand, gravel, ashes and other
- 3. Pre-pump lifting station with installed double sludge pumps type Tehnix
- 4. Primary pool bio-mass dosing device of a rotating polypropylene rotor
- 5. Rotor filled with polypropylene flow honeycomb blocks for biomass maintaining
- 6. Secondary sedimentation pool of aerobic biological purified waste water
- 7. Pre-pump system for occasional return of active sludge for nitrification purposes
- 8. Separation grill installed before water exit from BIOROTOR with MATALA filter
- 9. Recirculation and balancing valve of circular process of aerobic water processing
- 10. Output chamber for collection of waste water samples and access for extraction of collected sludge

Device type	Number of persons (daily)	Daily flow (m³/day)	Organic load (kg BPK ₅ /day)	Device dimensions (AxBxH m)	Base plate (axbxh m)	Connecting pipes (Ø)	Installed power (kW)
BRT-100	100	10	6	7,0 x 2,25 x 2,25	7,0 x 2,25 x 0,2	160	3,5
BRT-200	200	20	12	8,0 x 2,25 x 2,25	8,0 x 2,25 x 0,2	200	4,5
BRT-300	300	30	18	9,0 x 2,25 x 2,25	10,0 x 2,25 x 0,2	200	4,5
BRT-400	400	40	24	11,0 x 2,25 x 2,25	12,0 x 2,25 x 0,2	200	4,5



DESCRIPTION OF BIOROTOR FUNCTIONS

- Electric motor EM1 rotates biorotor's rotor and works continuously
- Pumps PMP1 is work pump which is started with level switch (buoy) when there is water flow in collection chamber
- Pump PMP2 is a spare pump which is also started by level switch (buoy) when water flow in the collection chamber is higher than pumping capacity of the work pump or when the work pump is out of order
- Pump PMP3 is used for return of active sludge from secondary settler in the collection chamber and it works in specified time intervals
- Air blower operates in previously specified time intervals and serves for water enrichment with oxygen and removing ammonium from water

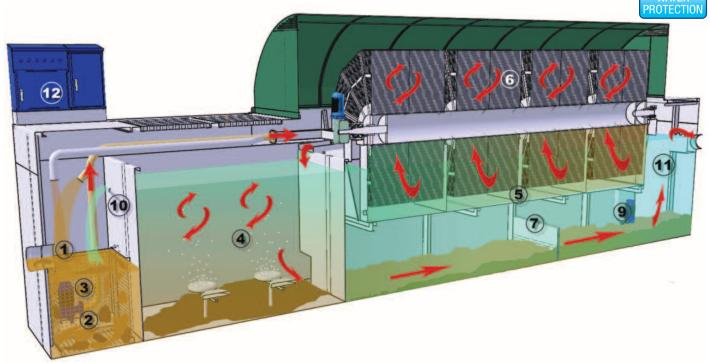




FUNCTIONAL AND ECONOMICAL SOLUTION

BIOROTORS - of mid capacities

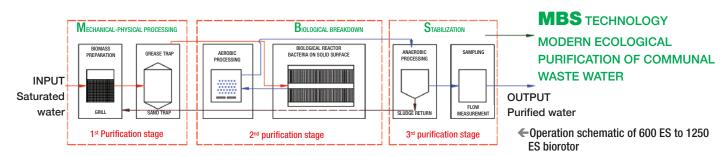
Modern devices for biological aerobic waste water treatment



TECHNOLOGICAL WASTE WATER PROCESSES IN BIOROTOR

- 1. Intake chamber with a grill for loading of solid mater, rags, wood and other
- 2. Sand trap for collection of sand, gravel, ashes and other
- 3. Pre-pump lifting station with installed double sludge pumps type Tehnix
- 4. Aeration pool with diffusers water enrichment with oxygen and ammonium extraction
- 5. Primary pool bio-mass dosing device of a rotating polypropylene rotor
- 6. Rotor filled with polypropylene flow honeycomb blocks for biomass maintaining
- 7. Secondary sedimentation pool of aerobic biological purified waste water
- 8. Pre-pump system for occasional return of active sludge for nitrification purposes
- 9. Separation grill installed before water exit from BIOROTOR with MATALA filter
- 10. Recirculation and balancing valve of circular process of aerobic water processing
- 11. Chamber for collection of waste water samples and access for extraction of collected sludge
- 12. Electric control cabinet with automatic system for air suction

Device type	ES (daily)	Daily flow (m³/day)	Organic load (kg BPK ₅ /day)	Device dimensions (AxBxH m)	Base plate (axbxh m)	Connecting pipes (Ø)	Installed power (kW)
BRT-600	600	60	36	11,0 x 2,5 x 2,5	12,0 x 3,0 x 0,2	250	6
BRT-800	800	80	48	12,0 x 2,5 x 2,5	13,0 x 3,0 x 0,2	250	7
BRT-1000	1000	100	60	12,0 x 2,5 x 2,5	13,0 x 3,0 x 0,2	315	7,5
BRT-1250	1250	125	75	13,5 x 2,5 x 2,5	14,5 x 3,0 x 0,2	400	8,5





Rotor of biological section of device



Montage of BRT-1500 in Sri Lanka



Biorotor Tehnix built in near apartment complex



MODERN DEVICES FOR TREATMENT OF MUNICIPAL SANITARY WATER FOR SMALLER RESORTS AND HOTELS



TESTING OF THE FUNCTIONALITY OF TEHNIX BIOROTOR IN FACILITIES AND LABORATORY OF THE GERMAN INSTITUTE ENTSORGUNGS VERBAND SAAR









OUR WASTEWATER TREATMENT PLANTS HAVE A LONG LIFE SPAN, ARE PERMANENTLY FUNCTIONAL, MAINTENANCE IS WITH A MINIMUM COST PER m³

BIOREACTOR PLANTS UP TO 10 000 ES

FOR MUNICIPAL WASTE WATER TREATMENT DIMENSIONS: length 50 m, width 50 m





Device type	ES (daily)	Daily flow (m³/day)	Organic load (kg BPK ₅ /day)	Device dimensions (AxBxH m)	Conne- cting pipes (Ø)	Installed power (kW)
BRT-1000	1000	100	60	25,0 x 20,0	315	10
BRT-1500	1500	150	100	30,0 x 20,0	315	15
BRT-2000	2000	200	120	35,0 x 25,0	315	20
BRT-2500	2500	250	150	35,0 x 25,0	400	25
BRT-3000	3000	300	180	40,0 x 30,0	400	30
BRT-4000	4000	400	240	40,0 x 30,0	600	40
BRT-5000	5000	500	300	45,0 x 30,0	600	50
BRT-10000	10000	1000	600	50,0 x 50,0	800	80

CHARACTERISTICS OF STANDARD BIOREACTOR PLANTS FOR MUNICIPAL WASTE WATER TREATMENT

- Have the lowest energy consumption per m³ treated water
- 2. Most cost-effective facility for the acquisition, operation and maintenance, odor free
- 3. Efficient and optimal treatment in accordance with the Ordinance on Waste Water
- 4. Plant with biological decomposition because produce only 30% of sewage sludge
- 5. The plant processes 100% of faeces and needs the smallest space for construction

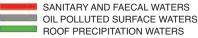




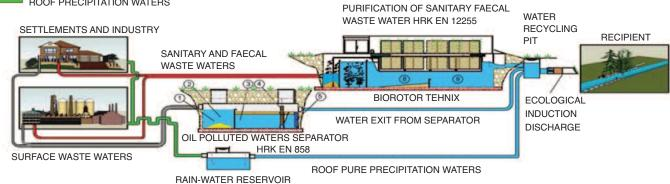
MODERN DRAINAGE DISTRIBUTION SYSTEM

Sanitary faecal, oil polluted surface and roof precipitation waters

LEGEND



ECONOMICAL AND FUNCTIONAL WATER PURIFICATION





Future - Tehnix birotor powered by solar energy



SPECIAL DEVICES AND EQUIPMENT







SLUDGE SEPARATOR FOR BIOREACTORS AND FARMS



MOBILE OIL STATIONS of 1,000 to 2,000 liters



MODERN DEVICES DESIGNED FOR YOUR NEEDS ECONOMY, SAFETY, ENVIRONMENTAL PROTECTION

With a device for oil derivates draining, flow rate meter and automatic nozzle

Application: Industry - for filling of forklifts and trucks; Agriculture - for tractors and working machines; Utility companies, forestry, marinas, islands, motorway construction, various construction sites. The right solution for blue diesel and other purposes.











S-type Tehnix suction pressure pump 0.75/380 V



MNP - 2,000 liters



Mobile oil stations - Russia

FUNCTIONAL DURABLE ECONOMICAL STYLISH SAFE ECOLOGICAL



MNP - 500 liters

WE PRODUCE MOBILE OIL STATIONS IN STANDARD AND ECO-S VERSIONS

PRODUCT IS PROTECTED BY PATENT No D20000214

It was attested by the Croatian Standards Institute (commission for testing of S-devices), attest No. 01587 of 13.12.2001. All mobile oil stations are provided with complete technical, attesting and testing documentation, user, maintenance and service! Product warranty is 12 months! Product service life is minimum 20 years.

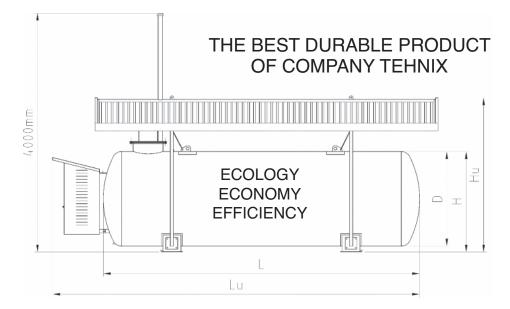
Standard dimensions of mobile oil stations. Drive: 220 V, 12 V, 24 V, compressed air, S-version 380 V

Pump type	Volume	Container dimensions	Weight	Flow
Vertical MNP-1000	1000 l	Ø 1200 x 1100	180	75/100 l/min
Vertical MNP-2000	2000	Ø 1500 x 1400	250	75/100 l/min

Attest - MNP 1000 (2985/2006), MNP 1000/2000, 12-24 V (2986/2006), MNP 2000 (2999/2007)

MOBILE OIL STATIONS TEHNIX of 5,000 - 25,000 liters

WITH A CONTAINER - one and two-walled





MNP - OMV Istrabenz



MNP - OMV Istrabenz

Туре	V [m³]	D [mm]	L [mm]	Lu [mm]	B [mm]	H [mm]	Hu [mm]	Ø [mm]
MNP-5000	5	1600	2820	3840	2170	1700	2600	500
MNP-10000	10	1600	5350	6370	2170	1700	2600	500
MNP-16000	16	1600	8570	9590	2170	1700	2600	500
MNP-20000	20	2000	6960	7980	2410	2100	3100	600
MNP-25000	25	2000	8540	9560	2410	2100	3100	600

Basic equipment

- Container, one or two-walled
- Protection cabinet of draining equipment
- Pump, 220 V of 50 or 80 l/min. capacity
- Automatic pumping pistol
- Rubber hose with the length of 5, 7.5 or 10 m
- Flow meter of single and total drained quantity
- Eco emergency container 50 I

Assembly for collection, aeration and safety of oil collection and discharge

Aeration system is removable and placed directly on site at the height of 4 m!

Additional equipment

- Roof - removable construction protects the container from direct sunlight and rainfall

Entire system can be locked.



suction pressure pump 0.75/380 V





Expert opinion of the State Agency for areas threatened by explosive atmosphere, No. 03371 of 22.07.2003. Approved by the National Safety Institute Zagreb, No. 3000/2007. Expert opinion of the Administration for inspection and administrative affairs of the Internal affairs inspection commission no. 511-01-75-13308-1/4-04 of 6 March 2004. All mobile oil stations are provided with a complete technical, attesting and testing documentation, user, maintenance and service manual. Product warranty is 12 months! Minimum product service life is 20 years. The device must be grounded.

MOBILE OIL STATION - ZLATNA KUNA AWARD FOR INNOVATION IN 2004

MOBILE OIL STATIONS WITH AGGREGATES AND IT EQUIPMENT



MNP with computer equipment with the volume of 25,000 liters



Complete consumption recording by magnetic cards



Software is installed according to customer's request



System description

The system consists of two separate parts.

The first part (right picture) consists of a tank, pump and computer, all situated in the corresponding housings. As such, complete system operates completely independently and satisfies all the needs of automated fuel dispense recording. System also records refilling of tank, serves as central database of all customers, and provides statistical information.

The second part, which is optional, consists of a dislocated computer from which all records of fuel charge and discharge can be monitored, master data can be updated, and statistic reports can be listed. So, this component allows you comfortable work from the office to "live" and current data from the oil pump.



CONTAINER MOBILE OIL PUMP VOLUME 20 m³ WITH DISCHARGING SYSTEM



Two walled container pump made according to HRN Z.M8.003 – 1988 standard with the system for receiving of fuel and control. Aggregate dispenser is equipped with metering information system. Use in marinas, camps, companies and public serving fuel systems. Possibility of loading and discharging of oil and gasoline fuel. For the complete device we issue the certificate and attest documentation.

MEMBRANE MOBILE FUEL STATIONS

MBP-1, MBP-2, MBP-3 and MBP-4







It was attested by the Croatian Standards Institute (commission for testing of S-devices), attest No. 02177 from 12.4.2002, version with pneumatic or electrical aggregate 380V. All fuel and oil stations are provided with complete technical, attesting and testing documentation, and maintenance and service manual!

Product warranty is 12 months! Minimum product service life is 20 years.

Model	Station dimensions AxBxH (mm)	Draining capacity I/min	Possible station placement, volume (I)	Station net weight (kg)	Emergency container volume (I)
MBP - 1	1700 x 1560 x 2550	40	1000 vertical	1200	260
MBP - 2	2000 x 1800 x 2870	40	2000 vertical	1600	300
MBP - 3	3000 x 1560 x 2550	40	1000+2000 vertical	2200	450
MBP - 4	3500 x 1560 x 2550	40	2000+2000 vertical	2500	500



ECO-CONTAINERS TEHNIX

Collectors - waste oil containers





ECO-containers for waste motor oils are produced in one-walled and two-walled versions

Eco container	250 I
Eco container	500 I
Eco container	1000 I
Eco container	2000 I
Eco container	2500 I
Eco container	5000 I

All containers are attested in the Safety Institute - Zagreb!

Equipped with collection and draining accessories



Eco-container - 500 liters

Container for used motor oil with a tank

MOBILE ECOLOGICAL STORAGE

for hazardous waste



Collection of used motor oil in eco container



Hazardous waste storage

STORAGE DIMENSIONS (EXTERNAL)

Storage type	Height [mm]	Width [mm]	Depth [mm]	Container volume [I]
Type 1	2700	4000	1500	1200
Type 2	2700	3050	1300	1000
Type 3	2700	2550	1300	800
Type 4	2700	2050	1300	600

SPECIAL ECO CONTAINERS TEHNIX

for old batteries, filters, cloths and medical waste



Containers for old batteries with the volume of 640 and 1,000 liters



Container for oiled clothes and filters with the volume of 640 and 1,000 liters



Container for medical waste with the volume of 640 and 1,000 liters



Eco container for sand and salt with the volume of 320 liters



Container for fluorescent pipes, 1250 and 1600 mm long

ECO CONTAINERS ARE SUITABLE FOR DISPOSAL, KEEPING AND TRANSPORTATION OF HAZARDOUS THAT NEEDS TO BE STORED IN A LEGALLY REGULATED WAY!

Туре	Dimensions	Net weight	Load capacity
640 liters	1130 x 930 x 1000	120 kg	640 kg
1000 liters	1400 x 1150 x 950	150 kg	1000 kg

Standard dimensions of a hazardous waste container

KO-tainers TEHNIX

DEVICES FOR COLLECTION, COOLING AND STORAGE OF SLAUGHTER HOUSE AND FOOD WASTE





KO-tainer with volume of 1.5 m3 and 3 m3

Type	Volume	Power	Dimensions (LxWxH)
1	1.5 m ³	0.42 kW	1400 x 950 x 1500
2	3 m³	0.63 kW	1400 x 1700 x 1500
3	5 m³	0.80 kW	2400 x 1200 x 1800
4	10 m ³	1.10 kW	2400 x 2200 x 1800
5	16 m ³	1.52 kW	3000 x 2438 x 2591
6	32 m³	2.56 kW	6000 x 2438 x 2591
MOBILI	E rolo KO-tainer	20 m ³	6200 x 2500 x 2300

ADVANTAGES OF STORAGE IN KO-tainer:

- Constant cold air stream ensures uniform cooling and moisture removal from the waste inside the KO-tainer.
- 2. Constant storage temperature from +4 to +8 °C with the regulation possibility according to the user's needs.
- 3. Ensured easy manipulation inside the KO-tainer.
 - 4. Storage area is equipped according to the user's needs.
 - 5. Protection against stench, spreading, contagious diseases and rotting.
 - 6. Automatic device's operation all year round.
 - 7. Possibility of remote control via SMS.
 - Minimal power consumption for given storage conditions.
 - 9. High quality materials and attractive design.
 - 10. In compliance with legal regulations.



CISTERN / EMERGENCY CONTAINERS, BARREL STORAGE, SHELF WAREHOUSES



Cisterns on site

They are made of profiled steel materials. They are used as standard barrel holders installed above the emergency containers. They can be produced in one- or two-level versions.


Туре	Dimensions [mm]	Load capacity [kg]	Weight [kg]
Eco holder 1	950 x 600 x 530	250	75
Eco holder 2	1270 x 600 x 530	500	125
Eco holder 3	1900 x 600 x 530	750	165



Tank with emergency container



Barrel cart Practical barrel cart



All emergency containers are tested and attested. They are made of profiled steel plates and profiles. They are produced according to European standards. Containers of special dimensions are also manufactured at the client's request. Attest no. 43/2004-12.

Туре	Dimensions [mm]	Volume [l]	Load capacity [kg]	Weight [kg]
Eco container 1	800 x 815 x 380	160	600	64
Eco container 2	1000 x 815 x 380	225	1000	85
Eco container 3	1200 x 1200 x 380	280	1200	110
Eco container 4	2500 x 1250 x 380	500	2000	160



Rolo cistern of 5,000 liters



Barrel pallet



Pallet barrel holders

STORAGES FOR INFLAMMABLE LIQUIDS OF ALL SIZES

Insulated storages with emergency container and grids



Inflammable liquids storage on site

Туре	Dimensions [cm]	Allowed storage volume		Emergency container volume
750	200 x 200 x 230	750	1500	400
1000	200 x 250 x 230	1000	2000	500
1250	200 x 300 x 230	1250	2500	600
2000	200 x 400 x 230	1500	3000	800



Interior of the storage with shelves and emergency container Arrangement, shape and shelf load capacity according to the user's needs!



Storage of various applications - slide doors



Storage dimensions - length 3, 4, 5 or 6 meters width 2.4 meters height 2.6 meters



Air-conditioned storage for inflammable liquids



Bottles storage

Bottles storage

Size	Length	Width	Height
1	2000	1000	2300
2	2500	1000	2300
3	3000	1000	2300
4	4000	1000	2300

According to the Act on Inflammable Liquids and Gases

METAL CABINETS FOR STORAGE OF INFLAMMABLE LIQUIDS







Metal cabinets KO-500



Possible interior arrangement

Cabinet type Tehnix KO	Cabinet width (mm)	Cabinet height (mm)	Cabinet depth (mm)
KO - 500	630	1850	600
K0 - 1000	1200	1850	600

COMMUNAL TECHNOLOGY FOR ENVIRONMENTAL PROTECTION

Upgrade of special containers - type TEHNIX











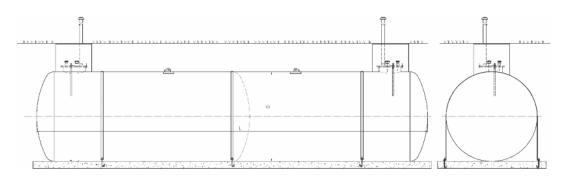
WE DESIGN AND PRODUCE ALL TYPES OF CONTAINERS

CISTERNS FOR VARIOUS APPLICATIONS

One-walled or two-walled cisterns with the volume of 5 m³ to 50 m³

Underground horizontal steel cisterns according to DIN 6608
Above ground horizontal steel cisterns according to DIN 6616
Vertical steel cisterns, one-walled and two-walled according to DIN 6618

EXPERIENCE - DURABILITY - ECONOMY





Vertical cisterns according to DIN 6618

Wide application cisterns - accessories as requested

One-wall cisterns DIN 6608					Two-wall cisterns DIN 6608						
Туре	V [m³]	D [mm]	L [mm]	B [mm]	C [mm]	Weight [kg]	D1 [mm]	L1 [mm]	G [mm]	Weight [kg]	Туре
TC - 5/I	5	1600	2820	800	1035	700	1612	2834	365	1275	TC - 5/II
TC - 10/I	10	1600	5350	800	1035	1200	1612	5364	450	2210	TC - 10/II
TC - 16/I	16	1600	8570	800	1035	1800	1612	8584	450	3360	TC - 16/II
TC - 20/I	20	2000	6969	890	1240	2300	2012	6974	500	3930	TC - 20/II
TC - 25/I	25	2000	8540	890	1240	2750	2012	8554	500	4720	TC - 25/II
TC - 30/I	30	2000	10120	890	1240	3300	2012	10134	500	5615	TC - 30/II
TC - 40/I	40	2500	8800	1025	1490	4200	2514	8816	500	7370	TC - 40/II
TC - 50/I	50	2500	10800	1025	1490	5100	2514	10816	500	8930	TC - 50/II



Production of floors from 15 mm thick tin sheets and diameter from 500 to 3000 mm according to norm DIM 28011 (shallow) and DIN 28013 (deep)



Special cisterns manufactured according to DIN norm

CONTAINERS PRODUCTION PROGRAM

The best containers according to TÜV



WE KNOW

HOW TO

- 1. Business containers
- 2. Residential containers
- 3. Sanitation containers
- 4. Special EXCLUSIVE containers
- 5. Storage containers
- 6. Various types of containers
- 7. Flat pack containers
- 8. Telecommunication containers
- 9. Container settlements with roof
- 10. KO-tainers cooled containers (+4°C)
- 11. Containers cooling chambers (-10°C)
- 12. Containers for special purposes and applications 24.

- 13. Special ecological containers
- 14. Containers for electrical aggregates
- 15. Removable unit for LPG supply of vehicles
- 16. Typical ecological mobile station, petrol + diesel
- 17. Storage for flammable liquids of all dimensions
- 18. Tekon recycling storage, business storage
- 19. Mobile ecological house MEK future project
- 20. Containers for storage and transport of cisterns
- 21. TEH-PACK disassembled container for economical transport
- 22. Prefabricated business-residential modules 4 x 8 m
- 23. Complete container equipment according to customers' needs
- 24. Containers according to customers' needs

PROBLEMS

SOLVE YOUR

QUICKLY

TÜV tested and certified

Standard dimensions of TEHNIX business containers

Container type		External dimens	sions (mm)	Internal dimensions (mm)		
	Length	Width	Height	Length	Width	Height
TX 10"	2991	2438	2591/2800	2831	2278	2250/2500
TX 20"	6058	2438	2591/2800	5898	2278	2250/2500
TX DWC	1400	2438	2591/2800	1240	2278	2250/2500

WE PRODUCE OTHER TYPES OF CONTAINERS ACCORDING TO CUSTOMERS' NEEDS



MODERN PRODUCTION OF CONTAINER SYSTEM TEHNIX

CONTAINER SETTLEMENTS

Business and residential buildings, hotels, schools, hospitals, shops PRODUCTION, DELIVERY, INSTALLATION, DEMOUNTING, SALE, LEASE





Container settlement POLYGONE, Luxemburg



Container settlement Brussels



Container sports stadiums



Container settlement NIŠ, Serbia



Assembly container settlement on site



Container settlement STRABAG in Zadar



Modular Tehnix hostel with 100 accommodation units and built-in sanitary unit, kitchen and 4 beds

TELECOMMUNICATION CONTAINERS

Containers with insulation, air-conditioning and electric fittings







REFERENCES

CROATIA SLOVENIA BiH

KOSOVO

GERMANY

RAILWAYS

INSTITUTES

AGENCIES

WIND MILL POWERPLANTS



Telecommunication container of various constructions, depending on the operator



Wood plated container



Container adapted to the environment



Container's interior



Telecommunication container "PARK AIR SYSTEM" England



Telecommunication container with a roofing

Containers are equipped with attested electric fittings with special rubber guides for cables, with automatic air-conditioning, grounding equipment...! Complete technical documentation for location permit!

RESIDENTIAL AND BUSINESS CONTAINERS

High quality, excellent insulation, attractive design, long service life



- 1. Staircases with platforms
- 2. Wardrobe cabinets
- 3. Shelves, racks
- 4. Various types beds
- 5. Office furniture
- 6. Kitchens and sanitary utilities
- 7. Air conditioning and heating
- 8. Windows with shutters
- 9. Roof or overhang
- 10. Custom equipment

TEHNIX YOUR PARTNER



Residential and business container Polygone



Steel complete welded storage container





DESIGN ACCORDING TO CUSTOMER REQUEST



Kitchens



Complete container's equipping - cabinets, shelves, chairs



FUNCTIONAL INTERIOR OF THE RESIDENTIAL CONTAINER

RESIDENTIAL AND BUSINESS CONTAINERS

CONTAINERS AND CONTAINERS SETTLEMENT EQUIPPING SANITARY EQUIPMENT









Luxury equipped containers with sanitary equipment



Design of water supply with Wavin pipes system



Sanitary container with 14 sanitary units



Hot water tank



Wash basins in a container



Showers in a container



Urinal in a container



INOX EQUIPMENT



Reservoir for the temporary admission of faeces from sanitary container

SPECIAL MODULAR BUILDINGS

Containers for special purposes

















PRODUCTION OF INSULATING PANELS

PANELS WITH POLYURETHANE OR BIODEGRADABLE MINERAL WOOL

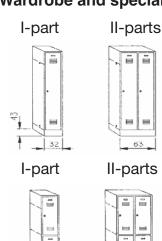
WE INSTALLED NEW MODERN
PLANT FOR PRODUCTION OF
HIGH QUALITY INSULATING
PANELS WITH
POLYURETHANE OR
BIODEGRADABLE MINERAL
WOOL OF EXCEPTIONAL
INSULATIVE FEATURES.


ALL ORDERS ARE SUBJECT OF THE BUYER'S REQUEST IN DIMENSIONS AND COLORS.



PERSONAL PROTECTION

Wardrobe and special closets / OF VARIOUS DIMENSIONS - FUNCTIONAL - PERMANENT







Wardrobe closets for food industry

SERVICE LIFTING PLATFORM



- HIGH MANUFACTURING QUALITY
- SIMPLY AND FAST INSTALLATION AND ASSEMBLY
- SIMPLY USE
- MINIMAL MAINTENANCE
- INTEGRATED DRIVE HYDRAULIC AGREGATE
- CONTROL PANEL ON PLATFORM SURFACE
- ADJUSTABLE RECEIVERS FOR HAND TOOLS
- SECURED SPARE PARTS AND SERVICE

Technical data

Туре	Length of platform surface	Width of platform surface	Installed power of drive electromotor	Hydraulic oil tank
SMPP-750	3000 mm	750 mm	2,2 kW	30
SMPP-1000	3000 mm	1000 mm	2,2 kW	30 I
SMPP-1200	4000 mm	1200 mm	3,0 kW	50 I

METAL ASSEMBLY CONSTRUCTIONS







Modern construction solutions

DESIGN – PRODUCTION – INSTALLATION

MANUFACTURE - DELIVERY - MAINTENANCE

OF NEW INNOVATIVE TECHNOLOGIES FOR CONTACTLESS DISPOSAL. COLLECTING AND TREATMENT OF MUNICIPAL AND INFECTIOUS WASTE





1. Truck lift upgrades

- 2. Pin startup
- 3. Card startup
- 4. Start by imprint
- 5. Start by using a mobile app



EKOMUNAL TEHNIX

A SPECIAL UTILITY VEHICLE FOR COLLECTING AND TRANSPORT OF **MUNICIPAL WASTE CAPACITY** 5/7,5/10/12/14/16/ 18 / 20 / 22 m³



POSTROJENJE

TEHNIX TECHNOLOGY FOR BIOREACTOR COMPOSTING



Composting plant Herešin – Komunalac d.o.o. Koprivnica

COOPERATION OF THE COMPANY TEHNIX WITH SCIENTIFIC INSTITUTIONS OF THE REPUBLIC OF CROATIA

Innovation and technology transfer - an incentive for economic development

COMMON OBJECTIVES OF THE COMPANY TEHNIX AND THE ACADEMY OF ZAGREB

- To improve the existing model of municipal waste management in the Republic of Croatia.
- To continue collaboration on the development and application of the best recycling, composting, and RDF fuel production technologies.
- To propose to the Government of the Republic of Croatia and the Ministry of Environment the best technological solutions for sustainable development of the Republic of Croatia.
- To support projects that protect groundwater and air, and achieve circular economy in waste management.
- The company Tehnix together with Academy of Technical Sciences Zagreb will continue to co-operate on the development of the newest technologies financed from EU funds, the World Bank and national sources.

TOGETHER WE ARE MORE SUCCESSFUL

ECOLOGY IS THE SCIENCE WHICH DEALS WITH THE MEDICINE OF THE PLANET EARTH



SATISFIED CUSTOMER IS OUR INTEREST



TEHNIX PRODUCTS ARE CERTIFIED BY TÜV STANDARD TEHNIX PRODUCTS ARE RECYCLED AFTER USE

TEHNIX d.o.o.

COMPANY HEADQUARTER

Ulica braće Radić 35 40320 Donji Kraljevec CROATIA

phone: +385 40 650 100 fax: +385 40 650 131 sale department +385 40 650 101 technical office +385 40 650 111 e-mail: tehnix@tehnix.com web: www.tehnix.com

ID No.: 3542521 VAT: 780 138 46 555

OFFICE TEHNIX ZAGREB

Kninski trg 14

phone: +385 1 605-5896 fax: +385 1 605-5897 e-mail: zagreb@tehnix.com

OFFICE TEHNIX SPLIT

Držićeva 7, Solin

phone: +385 21 244-739 fax: +385 21 244-725 e-mail: split@tehnix.com

TEHNIX BEO d.o.o.

Bulevar Peka Dapčevića 55 Beograd, SERBIJA

phone: +381 11 3978-775 fax: +381 11 3978-776 e-mail: beograd@tehnix.com web: www.tehnixbeo.rs

OFFICE TEHNIX SLOVENIA

Cankarjeva 6e, Maribor

GSM: +386 41 619 828 e-mail: iztok.mirnik@tehnix.com

LEADING COMPANY IN ECO INDUSTRY

YOUR PARTNER IN ENVIRONMENTAL PROTECTION

